

Globanomics





Contacts

Head of Research: Nadim Kabbara, CFA n.kabbara@ffaprivatebank.com +961 1 985195

Analyst: Michele Andrea Madi a.madi@ffaprivatebank.com +961 1 985195

Sales and Trading, FFA Private Bank (Beirut) +961 1 985225

Sales and Trading, FFA Dubai Itd (DIFC) +971 4 3230300

Disclaimer

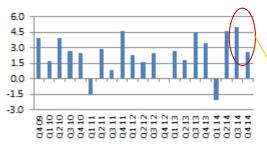
This document has been issued by FFA Private Bank for informational purposes only. This document is not an offer or a solicitation to buy or sell the securities mentioned. This document was prepared by FFA Private Bank from sources it believes to be reliable. FFA Private Bank makes no guarantee or warranty to the accuracy and thoroughness of the information mentioned, and accepts no responsibility or liability for damages incurred as a result of opinions formed and decisions made based on information presented in this document. All opinions expressed herein are subject to change without prior notice.

US Economic Indicators

Macro-Economy

 Real GDP: Measures the value of goods and services produced in a country in a given period of time.

GDP Annualized (QOQ%)



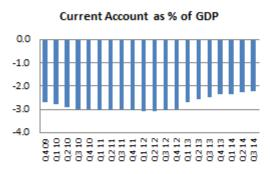
 Current Account: All transactions other than those in financial and capital items. The major classifications are goods and services, income and current transfers.

US GDP

growth slows sequentially in Q4/14 despite

continuous improvement in

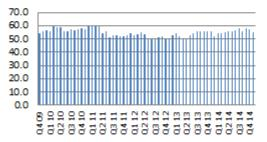
labor market conditions



📫 Manufacturing

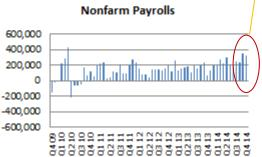
1. ISM Manufacturing Index: An index based on surveys of manufacturing firms covering employment, production, new orders and supplier deliveries.

ISM Manufacturing



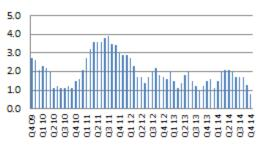
📫 Employment

 Nonfarm Payrolls: Total number of working-age persons except government, household, non profit, and farm employees.

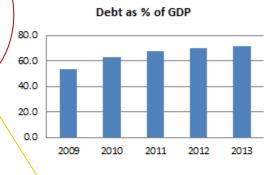


 Consumer Price Index: Measureschanges in the prices of goods and services that households consume.

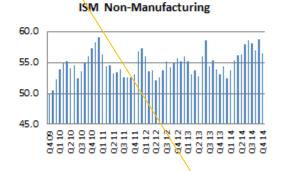




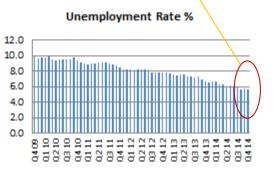
 Debt to GDP: A measure of a country's federal debt in relation to its grossdomestic product (GDP).



 ISM Non-Manufacturing Index: An index based on surveys of non-manufacturing firms' purchasing and supply executives.



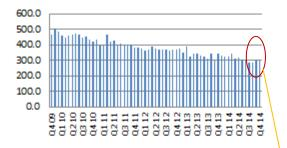
2. Unemployment rate: The percentage of total force unemployed but actively seeking employment.



US Economic Indicators

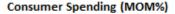
 Initial Jobless Claims: the number of jobless claims filed by individuals seeking to receive state jobless benefits.

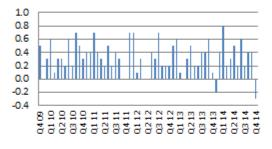




📫 Consumer

 Consumer Spending: The amount of money spent by households.





3. Consumer Sentiment: An economic indicator of the overall health of the economy as determined by consumer opinion.

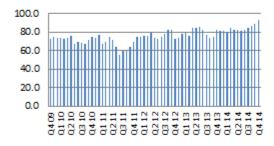
Consumer

confidence gets

boost from improving labor

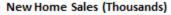
and housing markets

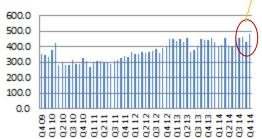
Consumer Sentiment



📫 Housing

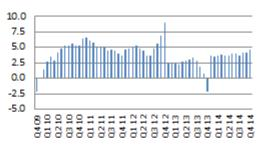
 New Home Sales: Measures sales of newly constructed residences in the U.S.





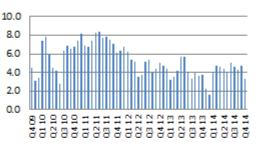
 Personal Income : Total compensation received by an individual.

Personal Income (YOY%)

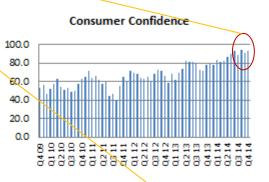


Retail Sales: An aggregated measure of the sales of retail goods over a stated time period.

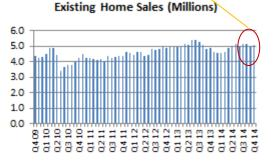
Retail Sales (YOY%)



 Consumer Confidence: A measure of the level of optimism consumers have about the performance of the economy.

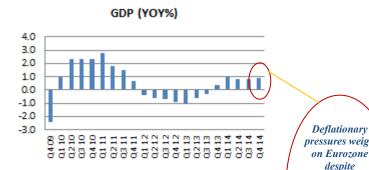


2. Existing Home Sales: Reports the number of existing homes sold.



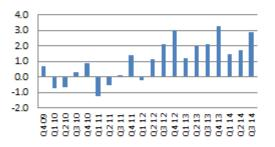
Eurozone Economic Indicators

1. Real GDP: The value of goods and services produced within a country in a given period of time.



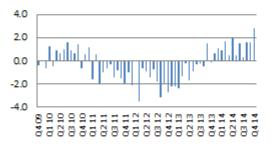
3. Current Account: All transactions other than those in financial and capital items. The major classifications are goods and services, income and current transfers.



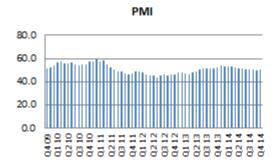


5. Retail Sales: An aggregated measure of the sales of retail goods over a stated time period.

Retail Sales (YOY%)

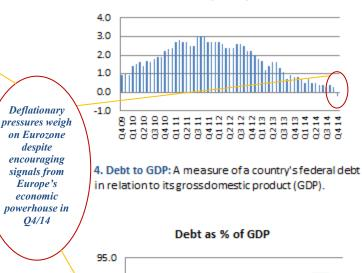


^{7.} Purchasing Managers Index: Index that captures business conditions in the manufacturing sector.

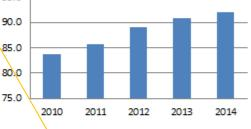


2. Consumer Price Index: Measureschangesinthe prices of goods and services that households consume.

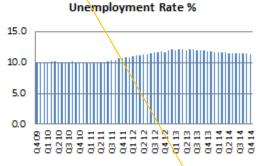
CPI (YOY%)



Q4/14



6. Unemployment Rate: The percentage of the total labor force that is unemployed but actively seeking employment.



8. Germany IFO: Based on approximately 7,000 monthly survey responses from firms in manufacturing, construction, wholesale and retail.



UK Economic Indicators

UK economy

sees strongest growth since 2007 while lower

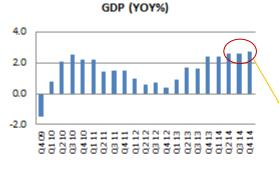
energy and food

costs keep

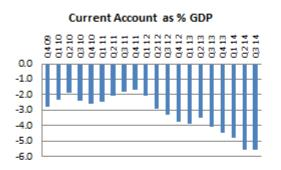
inflation

at bay

1. Real GDP: The value of goods and services produced within a country in a given period of time.

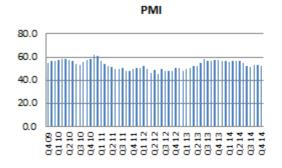


 Current Account: All transactions other than those in financial and capital items. The major classifications are goods and services, income and current transfers.

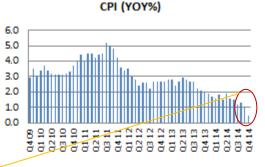


 Retail Sales: An aggregated measure of the sales of retail goods over a stated time period.

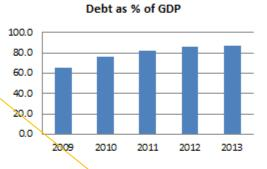
7. Purchasing Managers Index: Index that captures business conditions in the manufacturing sector.



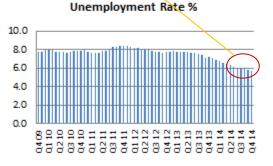
2. Consumer Price Index: Measures changes in the prices of goods and services that households consume.



 Debt to GDP: A measure of a country's federal debt in relation to its grossdomestic product (GDP).

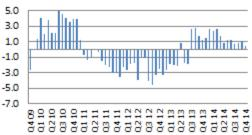


6. Unemployment Rate: The percentage of the total labor force that is unemployed but actively seeking employment.



8. Industrial Production: Measures the amount of output from the manufacturing sector.

Industrial Production (YOY%)



Retail Sales (YOY%)

Japan Economic Indicators

1. Real GDP: The value of goods and services produced within a country in a given period of time.

> Japanese economy

pulls out of

recession in

Q4/14 supported by postponement

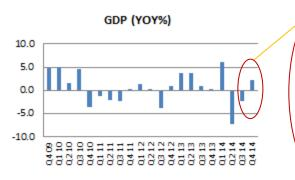
of second sales

tax increase and

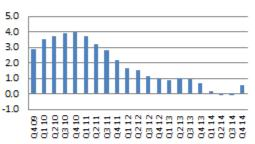
weaker yen reaching the 120

level against the

ŬSD



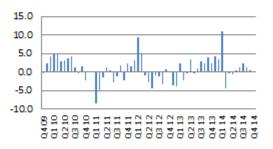
3. Current Account: All transactions other than those in financial and capital items. The major classifications are goods and services, income and current transfers.



Current Account as % GDP

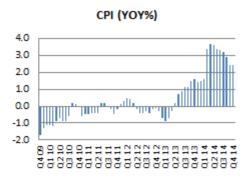
5. Retail Sales: An aggregated measure of the sales of retail goods over a stated time period.

Retail Sales (YOY%)

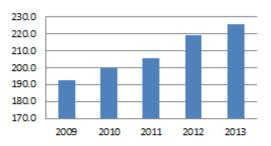


^{7.} Purchasing Managers Index: Index that captures business conditions in the manufacturing sector.

PMI 60.0 50.0 40.0 30.0 20.0 10.0 00 2 2 å 2. Consumer Price Index: Measureschangesinthe prices of goods and services that households consume.

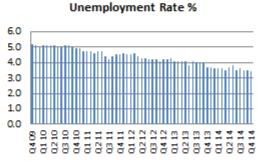


Debt to GDP: A measure of a country's federal debt in relation to its gross domestic product (GDP).



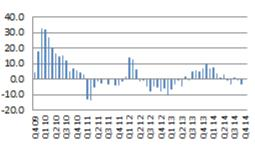
Debt as % of GDP

Unemployment Rate: The percentage of the total labor force that is unemployed but actively seeking employment.



8. Industrial Production: Measures the amount of output from the manufacturing sector.

Industrial Production (YOY%)



China's

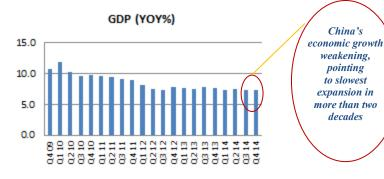
pointing

to slowest

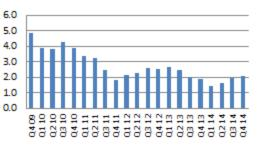
decades

China Economic Indicators

1. Real GDP: The value of goods and services produced within a country in a given period of time.



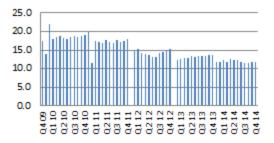
3. Current Account: All transactions other than those in financial and capital items. The major classifications are goods and services, income and current transfers.



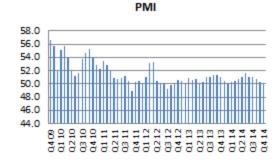
Current Account as % GDP

5. Retail Sales: An aggregated measure of the sales of retail goods over a stated time period.

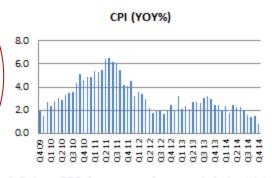
Retail Sales (YOY%)



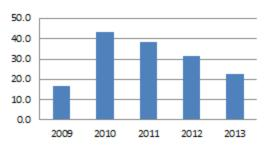
^{7.} Purchasing Managers Index: Index that captures business conditions in the manufacturing sector.



2. Consumer Price Index: Measureschangesinthe prices of goods and services that households consume.



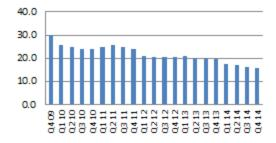
4. Debt to GDP: A measure of a country's federal debt in relation to its grossdomestic product (GDP).



Debt as % of GDP

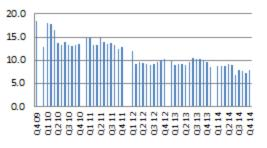
Investment in Fixed Assets: A measure of capital spending.

Investment in Fixed Assets (YOY%)



8. Industrial Production: Measures the amount of output from the manufacturing sector.

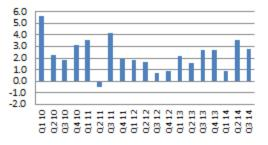
Industrial Production (YOY%)



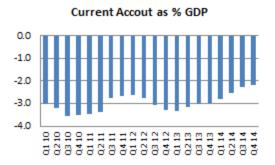
Canada Economic Indicators

 Real GDP: The value of goods and services produced within a country in a given period of time.

GDP Annualized (QOQ%)



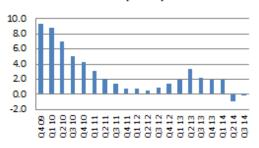
 Current Account: All transactions other than those in financial and capital items. The major classifications are goods and services, income and current transfers.



Brazil Economic Indicators

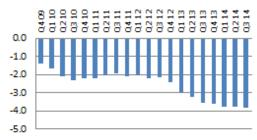
1. Real GDP: The value of goods and services produced within a country in a given period of time.

GDP (YOY%)

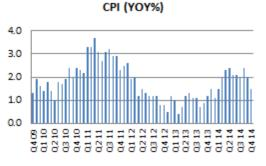


 Current Account: All transactions other than those in financial and capital items. The major classifications are goods and services, income and current transfers.

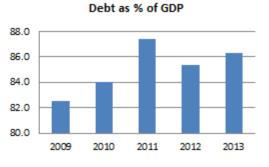




Consumer Price Index: Measures changes in the prices of goods and services that households consume.

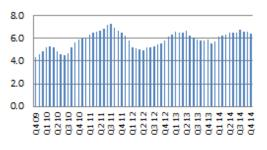


 Debt to GDP: A measure of a country's federal debt in relation to its grossdomestic product (GDP).

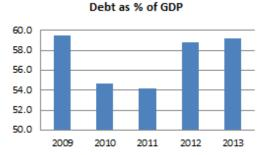


 Consumer Price Index: Measures changes in the prices of goods and services that households consume.

CPI (YOY%)



 Debt to GDP: A measure of a country's federal debt in relation to its grossdomestic product (GDP).



Inflation at near record highs in

Q4/14 as weaker Ruble was hit by

lower oil exports

and Western

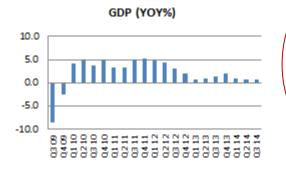
sanctions,

driving CB to

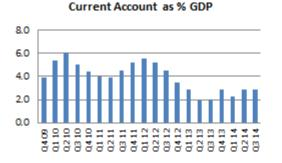
hike rates

Russia Economic Indicators

 Real GDP: The value of goods and services produced within a country in a given period of time.



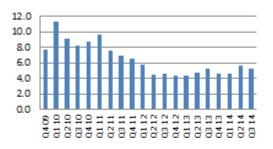
 Current Account: All transactions other than those in financial and capital items. The major classifications are goods and services, income and current transfers.



India Economic Indicators

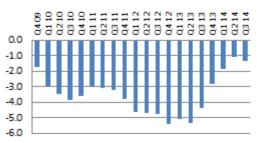
1. Real GDP: The value of goods and services produced within a country in a given period of time.

GDP (YOY%)

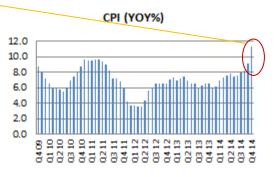


 Current Account: All transactions other than those in financial and capital items. The major classifications are goods and services, income and current transfers.

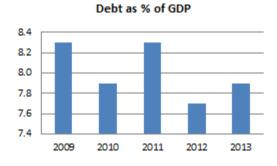
Current Account as % GDP



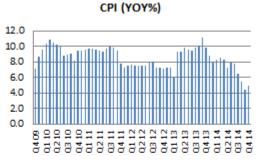
 Consumer Price Index: Measures changes in the prices of goods and services that households consume.



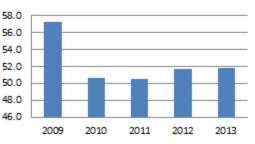
 Debt to GDP: A measure of a country's federal debt in relation to its grossdomestic product (GDP).



 Consumer Price Index: Measures changes in the prices of goods and services that households consume.



 Debt to GDP: A measure of a country's federal debt in relation to its grossdomestic product (GDP).





FFA Private Bank at Global Markets

Global Indices	Ticker	Price	QTD%	YTD%
MSCI World	MXWO Index	1,710.8	0.1	0.1
S&P 500	SPX Index	2,040.2	-0.9	-0.9
Dow Jones Industrial Average	INDU Index	17,635.4	-1.1	-1.1
STXE 600	SXXP Index	396.9	15.9	15.9
FTSE 100	UKX Index	6,782.5	3.3	3.3
DAX	DAX Index	11,796.8	20.3	20.3
NIKKEI 225	NKY Index	18,991.1	8.8	8.8
Shanghai SE Composite	SHCOMP Index	3,349.3	3.5	3.5
Regional Indices	Ticker	Price	QTD%	YTD%
S&P Pan Arab Composite	SEMGPCPD Index	850.3	6.9	6.9
Tadawul All Stock Index	SASEIDX Index	9,707.7	16.5	16.5
Abu Dhabi Securities Market	ADSMI Index	4,490.8	-0.8	-0.8
Dubai Financial Market	DFMGI Index	3,698.8	-2.0	-2.0
Egyptian EGX 30 Index	EGX30 Index	9,671.3	8.3	8.3
Qatar Exchange DSM Index	DSM Index	12,113.2	-1.4	-1.4
Muscat Securities MSM30 Index	MSM30 Index	6,399.8	0.9	0.9
Lebanon Blom Stock Index	BLOM Index	1,219.4	4.2	4.2
Commodities	Ticker	Price	QTD%	YTD%
Brent Crude	COA Comdty	58.17	-1.7	-1.7
WTI Crude	CLA Comdty	48.53	-10.6	-10.6
Gold 100 OZ	GCA Comdty	1,158.20	-2.3	-2.3
Silver 5000 OZ	SIA Comdty	15.58	-0.3	-0.3
Natural Gas 10,000 mmBTU	NGA Comdty	2.78	-3.4	-3.4
Natural Gas 10,000 mmBTU Rates	NGA Comdty Ticker	2.78 Ask Price	-3.4 Yield%	-3.4 3 Month Change (bps)
Rates	Ticker	Ask Price	Yield%	3 Month Change (bps)
Rates US 5 Yr Government Bond	Ticker CT5 Govt	Ask Price 99-00+	Yield% 1.6	3 Month Change (bps) +7.0
Rates US 5 Yr Government Bond US 10 Yr Government Bond	Ticker CT5 Govt CT10 Govt	Ask Price 99-00+ 99-08 ³ 4	Yield% 1.6 2.1	3 Month Change (bps) +7.0 NA
Rates US 5 Yr Government Bond US 10 Yr Government Bond Germany 5 Yr Government Bond	Ticker CT5 Govt CT10 Govt CTDEM5Y	Ask Price 99-00+ 99-08³₄ 100.640	Yield% 1.6 2.1 -0.1	3 Month Change (bps) +7.0 NA -20.2
RatesUS 5 Yr Government BondUS 10 Yr Government BondGermany 5 Yr Government BondGermany 10 Yr Government Bond	Ticker CT5 Govt CT10 Govt CTDEM5Y CTDEM10Y	Ask Price 99-00+ 99-08³₄ 100.640 102.985	Yield% 1.6 2.1 -0.1 0.2	3 Month Change (bps) +7.0 NA -20.2 -42.7
RatesUS 5 Yr Government BondUS 10 Yr Government BondGermany 5 Yr Government BondGermany 10 Yr Government BondUK 5 Yr Government Bond	Ticker CT5 Govt CT10 Govt CTDEM5Y CTDEM10Y CTGBP5Y	Ask Price 99-00+ 99-08³4 100.640 102.985 103.245	Yield% 1.6 2.1 -0.1 0.2 1.4	3 Month Change (bps) +7.0 NA -20.2 -42.7 +15.8
RatesUS 5 Yr Government BondUS 10 Yr Government BondGermany 5 Yr Government BondGermany 10 Yr Government BondUK 5 Yr Government BondUK 10 Yr Government Bond	Ticker CT5 Govt CT10 Govt CTDEM5Y CTDEM10Y CTGBP5Y CTGBP10Y	Ask Price 99-00+ 99-08³₄ 100.640 102.985 103.245 129.620	Yield% 1.6 2.1 -0.1 0.2 1.4 1.8	3 Month Change (bps) +7.0 NA -20.2 -42.7 +15.8 -4.5
RatesUS 5 Yr Government BondUS 10 Yr Government BondGermany 5 Yr Government BondGermany 10 Yr Government BondUK 5 Yr Government BondUK 10 Yr Government BondJapan 5Yr Government Bond	Ticker CT5 Govt CT10 Govt CTDEM5Y CTDEM10Y CTGBP5Y CTGBP10Y CTJPY5Y	Ask Price 99-00+ 99-08³₄ 100.640 102.985 103.245 129.620 100.000	Yield% 1.6 2.1 -0.1 0.2 1.4 1.8 0.1	3 Month Change (bps) +7.0 NA -20.2 -42.7 +15.8 -4.5 +3.2
RatesUS 5 Yr Government BondUS 10 Yr Government BondGermany 5 Yr Government BondGermany 10 Yr Government BondUK 5 Yr Government BondUK 10 Yr Government BondJapan 5Yr Government BondJapan 10 Yr Government Bond	Ticker CT5 Govt CT10 Govt CTDEM5Y CTDEM10Y CTGBP5Y CTGBP10Y CTJPY5Y CTJPY10Y	Ask Price 99-00+ 99-08³₄ 100.640 102.985 103.245 129.620 100.000 100.221	Yield% 1.6 2.1 -0.1 0.2 1.4 1.8 0.1 0.4	3 Month Change (bps) +7.0 NA -20.2 -42.7 +15.8 -4.5 +3.2 -0.9
RatesUS 5 Yr Government BondUS 10 Yr Government BondGermany 5 Yr Government BondGermany 10 Yr Government BondUK 5 Yr Government BondUK 10 Yr Government BondJapan 5Yr Government BondJapan 10 Yr Government BondItaly 5 Yr Government Bond	Ticker CT5 Govt CT10 Govt CTDEM5Y CTDEM10Y CTGBP5Y CTGBP10Y CTJPY5Y CTJPY10Y CTILSY	Ask Price 99-00+ 99-08³4 100.640 102.985 103.245 129.620 100.000 100.221 103.050	Yield% 1.6 2.1 -0.1 0.2 1.4 1.8 0.1 0.4 0.4	3 Month Change (bps) +7.0 NA -20.2 -42.7 +15.8 -4.5 +3.2 -0.9 -76.0
RatesUS 5 Yr Government BondUS 10 Yr Government BondGermany 5 Yr Government BondGermany 10 Yr Government BondUK 5 Yr Government BondUK 10 Yr Government BondJapan 5Yr Government BondJapan 10 Yr Government BondItaly 5 Yr Government BondItaly 10 Yr Government Bond	Ticker CT5 Govt CT10 Govt CTDEM5Y CTDEM10Y CTGBP5Y CTGBP10Y CTJPY5Y CTJPY10Y CTITL5Y CTITL10Y	Ask Price 99-00+ 99-08³₄ 100.640 102.985 103.245 129.620 100.000 100.221 103.050 113.380	Yield% 1.6 2.1 -0.1 0.2 1.4 1.8 0.1 0.4 0.4 1.1	3 Month Change (bps) +7.0 NA -20.2 -42.7 +15.8 -4.5 +3.2 -0.9 -76.0 -101.0
RatesUS 5 Yr Government BondUS 10 Yr Government BondGermany 5 Yr Government BondGermany 10 Yr Government BondUK 5 Yr Government BondUK 10 Yr Government BondJapan 5Yr Government BondJapan 10 Yr Government BondItaly 5 Yr Government BondItaly 10 Yr Government BondSpain 5 Yr Government Bond	Ticker CT5 Govt CT10 Govt CTDEM5Y CTDEM10Y CTGBP5Y CTGBP10Y CTJPY5Y CTJPY10Y CTITL5Y CTITL10Y CTESP5Y	Ask Price 99-00+ 99-08³4 100.640 102.985 103.245 129.620 100.000 100.221 103.050 113.380 104.730	Yield% 1.6 2.1 -0.1 0.2 1.4 1.8 0.1 0.4 0.4 0.4 0.4	3 Month Change (bps) +7.0 NA -20.2 -42.7 +15.8 -4.5 +3.2 -0.9 -76.0 -101.0 -70.1
RatesUS 5 Yr Government BondUS 10 Yr Government BondGermany 5 Yr Government BondGermany 10 Yr Government BondUK 5 Yr Government BondUK 10 Yr Government BondJapan 5Yr Government BondJapan 10 Yr Government BondItaly 5 Yr Government BondItaly 10 Yr Government BondSpain 5 Yr Government BondSpain 10 Yr Government Bond	TickerCT5 GovtCT10 GovtCTDEM5YCTDEM10YCTGBP5YCTGBP10YCTJPY5YCTJPY10YCTITL5YCTITL10YCTESP5YCTESP10Y	Ask Price 99-00+ 99-08³4 100.640 102.985 103.245 129.620 100.000 100.221 103.050 113.380 104.730 105.180	Yield% 1.6 2.1 -0.1 0.2 1.4 1.8 0.1 0.4 0.4 1.1 0.4	3 Month Change (bps) +7.0 NA -20.2 -42.7 +15.8 -4.5 +3.2 -0.9 -76.0 -101.0 -70.1 -81.4
RatesUS 5 Yr Government BondUS 10 Yr Government BondGermany 5 Yr Government BondGermany 10 Yr Government BondUK 5 Yr Government BondUK 10 Yr Government BondJapan 5Yr Government BondJapan 10 Yr Government BondItaly 5 Yr Government BondItaly 10 Yr Government BondSpain 5 Yr Government BondSpain 5 Yr Government BondSpain 10 Yr Government BondSpain 10 Yr Government BondSpain 10 Yr Government BondSpain 10 Yr Government Bond	Ticker CT5 Govt CT10 Govt CTDEM5Y CTDEM10Y CTGBP5Y CTGBP10Y CTJPY10Y CTILSY CTILSY CTILSY CTESP5Y CTIPY10Y CTITLSY CTISPY0Y CTISPY0Y CTICKER	Ask Price 99-00+ 99-08³4 100.640 102.985 103.245 129.620 100.000 100.221 103.050 113.380 104.730 105.180 Price	Yield% 1.6 2.1 -0.1 0.2 1.4 1.8 0.1 0.4 0.4 1.1 0.4 1.1 0.4 1.1 QTD%	3 Month Change (bps) +7.0 NA -20.2 -42.7 +15.8 -4.5 +3.2 -0.9 -76.0 -101.0 -70.1 -81.4 YTD%
RatesUS 5 Yr Government BondUS 10 Yr Government BondGermany 5 Yr Government BondGermany 10 Yr Government BondUK 5 Yr Government BondUK 10 Yr Government BondJapan 5Yr Government BondJapan 10 Yr Government BondItaly 5 Yr Government BondItaly 10 Yr Government BondSpain 5 Yr Government BondSpain 10 Yr Government BondEUR-USD	Ticker CT5 Govt CT10 Govt CTDEM5Y CTDEM10Y CTGBP5Y CTGBP10Y CTJPY5Y CTJPY10Y CTILSY CTILSY CTESP5Y CTESP5Y EURUSD Curncy	Ask Price 99-00+ 99-08³4 100.640 102.985 103.245 129.620 100.000 100.221 103.050 113.380 104.730 105.180 Price 1.0592	Yield% 1.6 2.1 -0.1 0.2 1.4 1.8 0.1 0.4 0.4 1.1 0.4 1.12 0.4 1.1 0.4 1.1	3 Month Change (bps) +7.0 NA -20.2 -42.7 +15.8 -4.5 +3.2 -0.9 -76.0 -101.0 -70.1 -81.4 YTD% -12.4
RatesUS 5 Yr Government BondUS 10 Yr Government BondGermany 5 Yr Government BondGermany 10 Yr Government BondUK 5 Yr Government BondUK 10 Yr Government BondJapan 5Yr Government BondJapan 10 Yr Government BondItaly 5 Yr Government BondItaly 5 Yr Government BondItaly 10 Yr Government BondSpain 5 Yr Government BondSpain 10 Yr Government BondEUR-USDGBP-USD	Ticker CT5 Govt CT10 Govt CTDEM5Y CTDEM10Y CTGBP5Y CTGBP10Y CTJPY5Y CTJPY10Y CTITL5Y CTIFL10Y CTESP5Y CTESP5Y EURUSD Curncy GBPUSD Curncy	Ask Price 99-00+ 99-08³4 100.640 102.985 103.245 129.620 100.000 100.221 103.050 113.380 104.730 105.180 Price 1.0592 1.4963	Yield% 1.6 2.1 -0.1 0.2 1.4 1.8 0.1 0.4 1.1 0.4 1.1 0.4 1.1 0.4 1.3	3 Month Change (bps) +7.0 NA -20.2 -42.7 +15.8 -4.5 +3.2 -0.9 -76.0 -101.0 -70.1 -81.4 YTD% -12.4 -3.9
RatesUS 5 Yr Government BondUS 10 Yr Government BondGermany 5 Yr Government BondGermany 10 Yr Government BondUK 5 Yr Government BondUK 10 Yr Government BondJapan 5Yr Government BondJapan 10 Yr Government BondItaly 5 Yr Government BondItaly 10 Yr Government BondSpain 5 Yr Government BondSpain 10 Yr Government BondSpain 5 Yr Government BondSpain 10 Yr Government BondSpain 5 Yr Government BondSpain 10 Yr Government BondSpain 10 Yr Government BondSpain 20 Yr Government Bond <td< td=""><td>Ticker CT5 Govt CT10 Govt CTDEM5Y CTDEM10Y CTGBP5Y CTGBP10Y CTJPY10Y CTITL5Y CTITL10Y CTESP5Y CTISPY10Y CTITL5Y CTISP5Y CTESP5Y CTESP10Y Ticker EURUSD Curncy GBPUSD Curncy USDJPY Curncy</td><td>Ask Price 99-00+ 99-08³₄ 100.640 102.985 103.245 129.620 100.000 100.221 103.050 113.380 104.730 105.180 Price 1.0592 1.4963 121.1600</td><td>Yield% 1.6 2.1 -0.1 0.2 1.4 1.8 0.1 0.4 1.1 0.4 1.1 0.4 -1.1</td><td>3 Month Change (bps) +7.0 NA -20.2 -42.7 +15.8 -4.5 +3.2 -0.9 -76.0 -101.0 -70.1 -81.4 YTD% -12.4 -3.9 -1.1</td></td<>	Ticker CT5 Govt CT10 Govt CTDEM5Y CTDEM10Y CTGBP5Y CTGBP10Y CTJPY10Y CTITL5Y CTITL10Y CTESP5Y CTISPY10Y CTITL5Y CTISP5Y CTESP5Y CTESP10Y Ticker EURUSD Curncy GBPUSD Curncy USDJPY Curncy	Ask Price 99-00+ 99-08³₄ 100.640 102.985 103.245 129.620 100.000 100.221 103.050 113.380 104.730 105.180 Price 1.0592 1.4963 121.1600	Yield% 1.6 2.1 -0.1 0.2 1.4 1.8 0.1 0.4 1.1 0.4 1.1 0.4 -1.1	3 Month Change (bps) +7.0 NA -20.2 -42.7 +15.8 -4.5 +3.2 -0.9 -76.0 -101.0 -70.1 -81.4 YTD% -12.4 -3.9 -1.1
RatesUS 5 Yr Government BondUS 10 Yr Government BondGermany 5 Yr Government BondGermany 10 Yr Government BondUK 5 Yr Government BondUK 10 Yr Government BondJapan 5Yr Government BondJapan 10 Yr Government BondItaly 5 Yr Government BondItaly 10 Yr Government BondSpain 5 Yr Government BondSpain 5 Yr Government BondSupport 10 Yr Government B	Ticker CT5 Govt CT10 Govt CTDEM5Y CTDEM10Y CTGBP5Y CTGBP10Y CTJPY5Y CTJPY10Y CTILLSY CTESP5Y CTESP5Y CTIFLSY CTIFLSY CTISP10Y CTESP5Y CTESP10Y USDJPY Curncy USDCAD Curncy	Ask Price 99-00+ 99-08³4 100.640 102.985 103.245 129.620 100.000 100.221 103.050 113.380 104.730 105.180 Price 1.0592 1.4963 121.1600 1.2697	Yield% 1.6 2.1 -0.1 0.2 1.4 1.8 0.1 0.4 0.4 1.1 0.4 1.1 0.4 1.1 0.4 1.1 0.4 1.1 0.4 1.1 QTD% -12.4 -3.9 -1.1 -8.5	3 Month Change (bps) +7.0 NA -20.2 -42.7 +15.8 -4.5 +3.2 -0.9 -76.0 -101.0 -70.1 -81.4 YTD% -12.4 -3.9 -1.1 -8.5
RatesUS 5 Yr Government BondUS 10 Yr Government BondGermany 5 Yr Government BondGermany 10 Yr Government BondUK 5 Yr Government BondUK 10 Yr Government BondJapan 5Yr Government BondJapan 10 Yr Government BondItaly 5 Yr Government BondItaly 10 Yr Government BondSpain 5 Yr Government BondSpain 10 Yr Government BondSpain 5 Yr Government BondSupple 10 Yr Government BondSpain 5 Yr Government BondSpain 10 Yr Government BondSpain 10 Yr Government BondSupple 10 Yr Gov	Ticker CT5 Govt CT10 Govt CTDEM5Y CTDEM10Y CTGBP5Y CTGBP10Y CTJPY10Y CTILSY CTILSY CTESP5Y CTESP10Y Ticker EURUSD Curncy GBPUSD Curncy USDJPY Curncy AUDUSD Curncy	Ask Price 99-00+ 99-08³4 100.640 102.985 103.245 129.620 100.000 100.221 103.050 113.380 104.730 105.180 Price 1.0592 1.4963 121.1600 1.2697 0.7656	Yield% 1.6 2.1 -0.1 0.2 1.4 1.8 0.1 0.4 0.4 1.1 0.4 1.1 0.4 1.1 0.4 1.1 0.4 1.1 0.4 1.1 0.4 1.1 0.4 1.1 0.4 1.1 0.4 1.1 0.4 1.1 0.4 -3.9 -1.1 -8.5 -6.3	3 Month Change (bps) +7.0 NA -20.2 -42.7 +15.8 -4.5 +3.2 -0.9 -76.0 -101.0 -70.1 -81.4 YTD% -12.4 -3.9 -1.1 -8.5 -6.3
RatesUS 5 Yr Government BondUS 10 Yr Government BondGermany 5 Yr Government BondGermany 10 Yr Government BondUK 5 Yr Government BondUK 5 Yr Government BondJapan 5Yr Government BondJapan 10 Yr Government BondItaly 5 Yr Government BondItaly 10 Yr Government BondSpain 5 Yr Government BondSpain 10 Yr Government BondSpain 5 Yr Government BondSpain 10 Yr Government BondSupple Straight S	Ticker CT5 Govt CT10 Govt CTDEM5Y CTDEM10Y CTGBP5Y CTGBP10Y CTJPY10Y CTILSY CTILSY CTESP5Y CTIFL10Y CTESP5Y CTESP10Y Ticker EURUSD Curncy GBPUSD Curncy USDJPY Curncy USDCAD Curncy AUDUSD Curncy CHFUSD Curncy	Ask Price 99-00+ 99-08³4 100.640 102.985 103.245 129.620 100.000 100.221 103.050 113.380 104.730 105.180 Price 1.0592 1.4963 121.1600 1.2697 0.7656 1.001	Yield% 1.6 2.1 -0.1 0.2 1.4 1.8 0.1 0.4 0.4 1.1 0.4 1.1 0.4 1.1 0.4 1.1 0.4 1.1 0.4 1.1 0.4 1.1 0.4 1.1 0.4 1.1 0.4 0.5 -6.3 -0.7	3 Month Change (bps) +7.0 NA -20.2 -42.7 +15.8 -4.5 +3.2 -0.9 -76.0 -101.0 -70.1 -81.4 YTD% -1.1 -8.5 -6.3 -0.7

Source: Bloomberg, updated on March 12, 2015

This page was intentionally left blank.



FFA Private Bank s.a.l.

- One FFA Gate Marfaa 128 Foch Street
- □ Beirut Central District
- PO Box 90-1283 Beirut Lebanon
- □ Tel: +961.1.985 195
- □ Fax: +961.1.985 193
- $\hfill\square$ http://www.ffaprivatebank.com

FFA Dubai Ltd

- □ Building No 7 Level 1
- Gate Village
- Dubai International Financial Centre (DIFC)
- PO Box 506567 Dubai UAE
- □ Tel: +971.4.363 74 70
- Fax: +971.4.363 74 71
- □ http://www.ffadubai.com